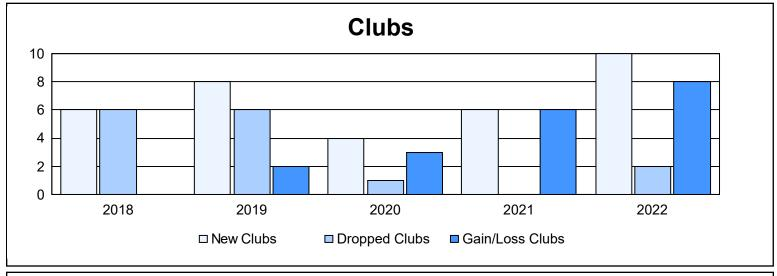
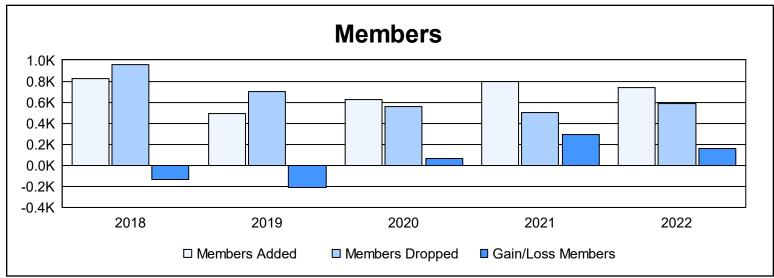
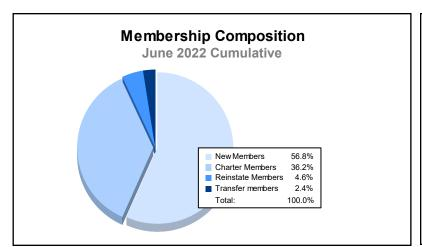
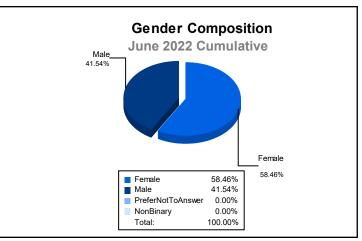
District H 1 As of June 2022 Cumulative

Year	New Clubs	Dropped Clubs	Gain/ Loss Clubs	New Members	Charter Members	Reinstate Members	Transfer Members	Total Member Added	Total Members Dropped	Gain/ Loss Members
2017-2018	6	6	0	547	198	62	21	828	959	-131
2018-2019	8	6	2	217	226	39	7	489	705	-216
2019-2020	4	1	3	420	138	39	25	622	560	62
2020-2021	6	0	6	538	183	59	13	793	500	293
2021-2022	10	2	8	420	268	34	18	740	583	157
Average	7	3	4	428	203	47	17	694	661	33









MBR0065 Page 2 of 2 6/8/2023 7:56:43AM